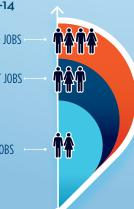


## MOTOR/ENG. MFGR. † BOAT SERVICES ACC./SUPPLIES MFGR. ESTIMATED JOBS IMPACT OF RECREATIONAL BOATING-RELATED SPENDING IN NY-14

BOAT BUILDING †

EST. TOTAL JOBS	> 332	<b>108</b> INDUCED JOBS
EST. TOTAL LABOR INCOME Est. Direct Income Est. Indirect Income Est. Induced Income	MILLIONS \$13.7 \$5.7 \$3.3 \$4.7	60 Indirect Jobs
		<b>164</b> Direct Jobs

W M M M M



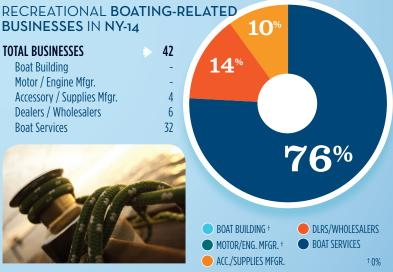
DLRS/WHOLESALERS

+ 0%

## **ECONOMIC SIGNIFICANCE** OF RECREATIONAL BOATING IN **NEW YORK**


Number of Recreational Boats*	2,518
Recreational Boating Industry Businesses	42
Total Jobs	332
Annual Recreational Roating-Related Spending	\$17 0 MILLION





## RECREATIONAL BOATING **INDUSTRY SALES IN NY-14**

	MILLIONS		
Boat Building	\$0.0		
Motor / Engine Mfgr.	\$0.0		
Accessory / Supplies Mfgr.	\$5.3		
TOTAL MFGR. SALES	\$5.3		
Dealers / Wholesalers	\$12.8		
Boat Services	\$34.5		
TOTAL RETAIL & SERVICES SALES	S 🕨 \$47.3		
🔵 BOAT BUILDING 🛛 🛑 DLRS/W	HOLESALERS		
MOTOR/ENG. MFGR. BOAT SE	RVICES		
ACC./SUPPLIES MFGR.			
<u> </u>		- L	1
		0	5



Source: NMMA's Center of Knowledge; Recreational Marine Research Center at Michigan State University